

eCourts - Attorney Registration - Pro Bono Assignment Questionnaire

Topic: Attorney Registration – Pro Bono Assignment Questionnaire

Summary: This document will demonstrate the functionality of the Pro Bono section of the Attorney Registration process.

This Guide is for:

NJ Attorneys only

Table of Contents

Accessing Pro Bono Assignment Questionnaire through Attorney Registration Process	2
Pro Bono Assignment Questionnaire	3

eCourts – Attorney Registration – Pro Bono Assignment Questionnaire

Accessing Pro Bono Assignment Questionnaire through Attorney Registration Process

After successfully logging into the Attorney Registration application, the Registration home screen will display.

- 1. Click on the Registration and Payment tile to begin the Attorney registration process.
- 2. Attorney registration has the following steps:
- * Registration statement
- * Contact Information
- * Pro Bono
- * CLE
- * CLE confirmation
- * Payment





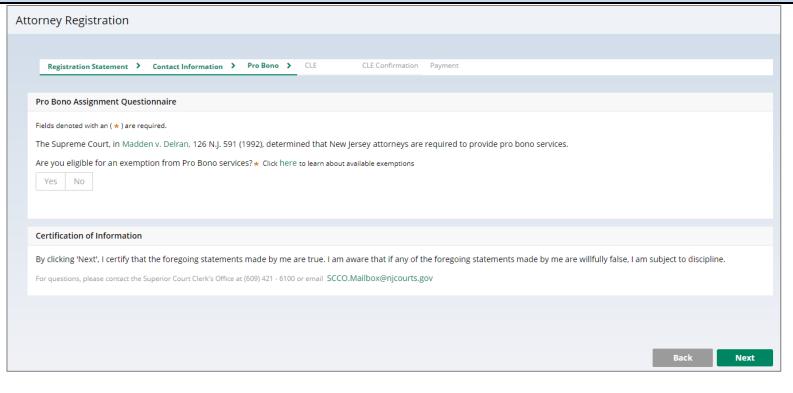


eCourts – Attorney Registration – Pro Bono Assignment Questionnaire

Pro Bono Assignment Questionnaire

1. After completing the Registration Statement and Contact Information, you can complete the Pro Bono Assignment Questionnaire.

NOTE: By clicking on links in green, you will be provided additional information on that topic. The information will open in a new tab. To navigate back to the Registration process, click on the tab labeled 'Registration'. Clicking the 'x' will close the tab.







eCourts – Attorney Registration – Pro Bono Assignment Questionnaire

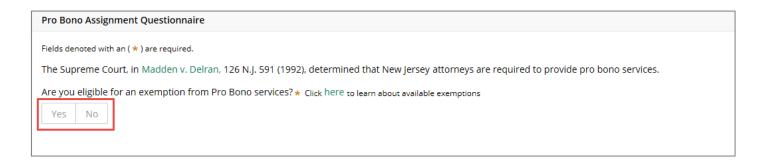
- 2. Select if you are eligible for an exemption from Pro Bono Services by selecting **Yes** or **No**.
- 3a. If you are *not* eligible for an exemption, click **No**.

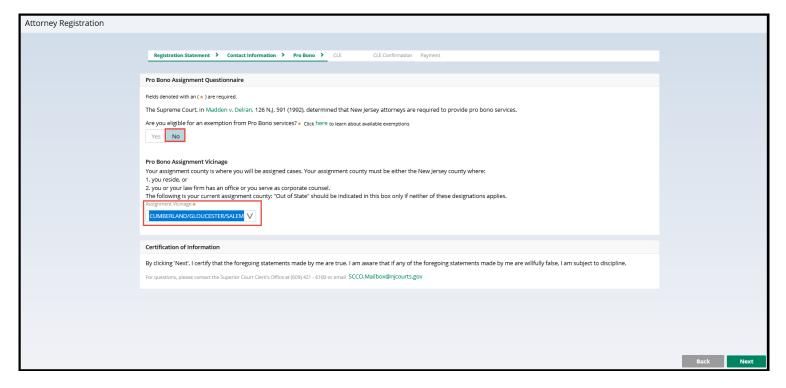
Pro Bono Assignment Vicinage

Your assignment vicinage must be either the New Jersey vicinage where you reside or where you practice.

The dropdown menu contains only those vicinages. If a vicinage does not display as expected, please confirm details entered in the Contact Information section.

Clicking **Next** after selecting the assignment county completes the Pro Bono Questionnaire.





Select..
BERGEN
CUMBERLAND/GLOUCESTER/SALEM



eCourts - Attorney Registration - Pro Bono Assignment Questionnaire

3b. If you *are* eligible for an exemption click **Yes**.

Select the appropriate exemption code from the first drop down menu and the reason the exemption is appropriate from the second drop down menu.

Clicking **Next** after selecting the exemption and reason completes the Pro Bono Questionnaire.

